

# AllCare CCO

# CAHPS® 5.0 Child Medicaid with Chronic Condition Summary Report

June 2018



3975 Research Park Drive Ann Arbor, MI 48108

## AllCare CCO

# CAHPS® 5.0 Child Medicaid with Chronic Condition Summary Report

June 2018

**Introduction.** Results from fielding the CAHPS® 5.0 Survey for AllCare CCO (ACCO) provide a comprehensive tool for assessing consumers' experiences with the Coordinated Care Organization (CCO). This report is designed to allow the CCO to look at summaries of members' experiences, using two types of presentation. First, this executive summary presents a brief description of the survey methodology, a graphic presentation of key results for rating questions and composites, and a sample disposition. Second, member responses are presented by question, including information about the response options used for scoring achievements. Appendices at the end of the report include a copy of the questionnaire and member responses to custom questions.

Assessing consumers' experience in this report is accomplished with the use of achievement scores and composite scores. Member responses to survey questions are summarized as achievement scores. Responses indicating a positive experience are labeled as achievements, and an achievement score is computed equal to the proportion of responses qualifying as achievements. The lower the achievement score, the greater the need for the CCO to improve. Composite scores are built from achievements for groups of survey items that make up broad domains of members' experience: Getting Needed Care, Getting Care Quickly, How Well Doctors Communicate, Customer Service, Shared Decision Making, Access to Specialized Services, Family-Centered Care: Personal Doctor Who Knows Child, and Coordination of Care.

**Results**. This report summarizes the findings of the child Medicaid with chronic conditions 5.0 CAHPS survey conducted for ACCO. The survey instrument was comprised of the standard child Medicaid questions, with the addition of the Children with Chronic Conditions (CCC) measurement set and custom questions. Attempts were made to survey 450 member households from a population likely to have a child with a chronic condition. Member households were contacted by mail and telephone during the period January 9, 2018 through April 9, 2018, using a mixed-mode procedure. The survey procedure and standard questionnaire were developed jointly by the Agency for Healthcare Research and Quality and the National Committee for Quality Assurance (NCQA).

The survey drew as potential respondents the parents or caretakers of children under the age of 18 who were continuously enrolled in ACCO for at least 6 months as of November 30, 2017, with no more than one enrollment gap of 45 days or less. From this sample frame, a random sample of 450 was drawn of children likely to have a chronic condition, based on claims or care encounters that met specific diagnostic or service criteria. The survey was offered in English and Spanish.

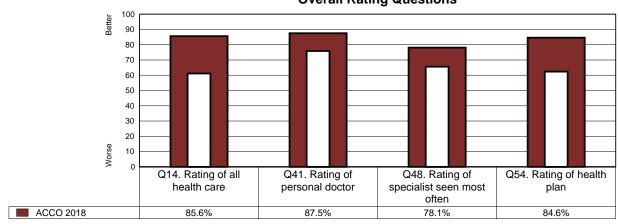
Questionnaires were considered complete if respondents did not answer "No" to Q1 and provided valid responses to at least three out of five key questions throughout the questionnaire, as per NCQA's completeness requirements. The questions required for completeness are Q3, Q30, Q45, Q49, and Q54. Complete interviews were obtained from 119 ACCO members, and the response rate was 26.6%.

**Copyright Notice:** DataStat has created the format and organization of this report and retains that as its sole property, holds the copyright on that portion of the report and conveys no interest in that portion of the report. Users of this report expressly agree not to copy or otherwise disseminate the format or organization which are DataStat's sole property without DataStat's written permission.

CAHPS® is a registered trademark of the Agency for Healthcare Research and Quality (AHRQ).

#### SUMMARY OF OVERALL RATING QUESTIONS

Four rating guestions assess overall consumer satisfaction with health care, personal doctor, specialist seen most often, and health plan. Response options for overall rating questions range from 0 (worst) to 10 (best). In the table below, ratings of "8," "9," or "10" are considered achievements, and the achievement score is presented as the proportion of members whose response was an achievement. Alternate achievement scores are presented as hollow bars, showing only the response options "9" and "10" as achievements.

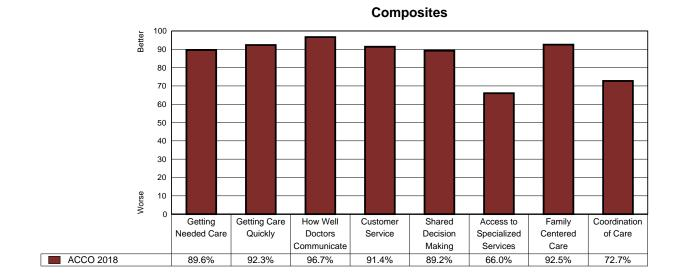


**Overall Rating Questions** 

Note: Hollow portion of bar represents proportions giving a response of 9 or 10.

#### SUMMARY OF COMPOSITES

A composite score is calculated for each of eight domains of member experience: Getting Needed Care, Getting Care Quickly, How Well Doctors Communicate, Customer Service, Shared Decision Making, Access to Specialized Services, Family-Centered Care: Personal Doctor Who Knows Child, and Coordination of Care. The composite scores provide a summary assessment of how the CCO performed across the domain. In the table below, proportions of positive responses are reported as achievement scores. A response of "Yes" is considered an achievement for the Shared Decision Making, Family-Centered Care: Personal Doctor Who Knows Child, and Coordination of Care composites. For all other composites, responses of "Usually" or "Always" are considered achievements.



## **Sample Disposition**

	ACCO 2018
First mailing - sent	450
*First mailing - usable survey returned	59
Second mailing - sent	380
*Second mailing - usable survey returned	19
*Phone - usable surveys	41
Total - usable surveys	119
†Ineligible: According to population criteria‡	2
†Ineligible: Language barrier	0
†Ineligible: Deceased	0
Bad address and bad phone number	12
Refusal	15
Incomplete survey - mail or phone	10
Nonresponse - Unavailable by mail AND phone	292
Adjusted Response Rate	26.6%

\*Included in response rate numerator

†Excluded from adjusted response rate denominator

‡Population criteria: The designated respondent must be enrolled in the health plan and meet the age requirements of the survey methodology.

Note: Adjusted Response Rate = Total Usable Surveys / Total Eligible Cases

Q1. Our records show that your child is now in the Oregon Health Plan. Is that right?

	ACCO 2018	
	N	%
Yes	119	100.0%
No	0	0.0%
Total	119	100.0%
Not Answered	0	

### Your Child's Health Care in the Last 6 Months

Q3. In the last 6 months, did your child have an illness, injury, or condition that needed care right away in a clinic, emergency room, or doctor's office?

	AC	ACCO 2018	
	N	%	
Yes	45	5 38.1%	
No	7:	3 61.9%	
Total	118	3 100.0%	
Not Answered		1	

Q4. In the last 6 months, when your child needed care right away, how often did your child get care as soon as he or she needed?

	ACCO	ACCO 2018	
	Ν	%	
• Never	0	0.0%	
Sometimes	4	9.3%	
● Usually	4	9.3%	
Always	35	81.4%	
Total	43	100.0%	
Not Answered	2		
Reporting Category	Getting Care Quickly		
Achievement Score	90.7%		

Q5. In the last 6 months, did you make any appointments for a check-up or routine care for your child at a doctor's office or clinic?

	AC	CO 2018
	N	%
Yes	89	74.8%
No	30	25.2%
Total	119	100.0%
Not Answered	0	

### Your Child's Health Care in the Last 6 Months (continued)

Q6. In the last 6 months, when you made an appointment for a check-up or routine care for your child at a doctor's office or clinic, how often did you get an appointment as soon as your child needed?

	ACCO	ACCO 2018	
	N	%	
Never	0	0.0%	
● Sometimes	5	6.3%	
● Usually	25	31.3%	
Always	50	62.5%	
Total	80	100.0%	
Not Answered	9		
Reporting Category	Getting Ca	Getting Care Quickly	
Achievement Score	93.	93.8%	

Q7. In the last 6 months, not counting the times your child went to an emergency room, how many times did he or she go to a doctor's office or clinic to get health care?

	ACCO	2018
	N	%
None	23	20.0%
1 time	25	21.7%
2	26	22.6%
3	19	16.5%
4	7	6.1%
5 to 9	11	9.6%
10 or more times	4	3.5%
Total	115	100.0%
Not Answered	4	

Q8. In the last 6 months, did you and your child's doctor or other health provider talk about specific things you could do to prevent illness in your child?

	ACCO	ACCO 2018	
	N	%	
• Yes	64	71.1%	
● No	26	28.9%	
Total	90	100.0%	
Not Answered	2		
Reporting Category	Single Items		
Achievement Score	71.1%		

### Your Child's Health Care in the Last 6 Months (continued)

Q9. In the last 6 months, how often did you have your questions answered by your child's doctor or other health providers?

	ACCC	ACCO 2018	
	N	%	
Never	1	1.1%	
Sometimes	6	6.7%	
O Usually	26	28.9%	
Always	57	63.3%	
Total	90	100.0%	
Not Answered	2		
Reporting Category	Single	Single Items	
Achievement Score	92.2%		

Q10. In the last 6 months, did you and your child's doctor or other health provider talk about starting or stopping a prescription medicine for your child?

	AC	CO 2018
	N	%
Yes	34	38.2%
No	55	61.8%
Total	89	100.0%
Not Answered	3	

Q11. Did you and a doctor or other health provider talk about the reasons you might want your child to take a medicine?

	ACCC	2018	
• Yes	34	100.0%	
● No	0	0.0%	
Total	34	100.0%	
Not Answered	0		
Reporting Category	Shared Decision Making		
Achievement Score	100	100.0%	

O **Response scored as:** Achievement **Room** for improvement

### Your Child's Health Care in the Last 6 Months (continued)

Q12. Did you and a doctor or other health provider talk about the reasons you might not want your child to take a medicine?

		ACCO 2018	
	1	N	%
• Yes		25	73.5%
● No		9	26.5%
Total		34	100.0%
Not Answered		0	
 Reporting Category	Sha	Shared Decision Making	
Achievement Score		73.5%	

Q13. When you talked about your child starting or stopping a prescription medicine, did a doctor or other health provider ask you what you thought was best for your child?

	ACCO 2018	
	N	%
Yes	32	94.1%
No	2	5.9%
Total	34	100.0%
Not Answered	0	
Reporting Category	Shared Decis	ion Making
Achievement Score	94.1%	

Q14. Using any number from 0 to 10, where 0 is the worst health care possible and 10 is the best health care possible, what number would you use to rate all your child's health care in the last 6 months?

ACCO	ACCO 2018	
N	%	
0	0.0%	
1	1.1%	
0	0.0%	
0	0.0%	
2	2.2%	
0	0.0%	
0	0.0%	
10	11.1%	
22	24.4%	
24	26.7%	
31	34.4%	
90	100.0%	
2		
Ratin	igs	
85.6	6%	
	N 0 1 0 0 2 2 0 0 0 0 0 0 0 0 0 0 0 0 0 0	

### Your Child's Health Care in the Last 6 Months (continued)

Q15. In the last 6 months, how often was it easy to get the care, tests, or treatment your child needed?

	Г	ACCO 2018	
		N	%
Never		1	1.1%
Sometimes		7	7.9%
● Usually		31	34.8%
● Always		50	56.2%
Total		89	100.0%
Not Answered		3	
Reporting Category		Getting Nee	eded Care
Achievement Score		91.0%	

#### Q16. Is your child now enrolled in any kind of school or daycare?

	ACCO 2018	
	N	%
Yes	96	80.7%
No	23	19.3%
Total	119	100.0%
Not Answered	0	

## Q17. In the last 6 months, did you need your child's doctor or other health provider to contact a school or daycare center about your child's health or health care?

	AC	ACCO 2018	
	N	%	
Yes	11	11.7%	
No	83	88.3%	
Total	94	100.0%	
Not Answered	2		

## Q18. In the last 6 months, did you get the help you needed from your child's doctor or other health provider in contacting your child's school or daycare?

	Г	ACCO 2018	
		N	%
Ves		11	100.0%
● No		0	0.0%
Total		11	100.0%
Not Answered		0	
Reporting Category		Coordinatio	n of Care
Achievement Score		100.0%	

### Specialized Services

Q19. Special medical equipment or devices include a walker, wheelchair, nebulizer, feeding tubes, or oxygen equipment. In the last 6 months, did you get or try to get any special medical equipment or devices for your child?

	ACCO	ACCO 2018	
	N	%	
Yes	4	3.4%	
No	114	96.6%	
Total	118	100.0%	
Not Answered	1		

#### Q20. In the last 6 months, how often was it easy to get special medical equipment or devices for your child?

	ACCC	0 2018
	N	%
Never	1	25.0%
Sometimes	1	25.0%
O Usually	1	25.0%
Always	1	25.0%
Total	4	100.0%
Not Answered	0	
Reporting Category	Access to Spec	cialized Services
Achievement Score	50.	.0%

## Q21. Did anyone from your child's health plan, doctor's office, or clinic help you get special medical equipment or devices for your child?

		ACCO	2018
		N	%
0	Yes	2	50.0%
•	No	2	50.0%
	Total	4	100.0%
	Not Answered	0	
	Reporting Category	Single	Items
	Achievement Score	50.	0%

## Q22. In the last 6 months, did you get or try to get special therapy such as physical, occupational, or speech therapy for your child?

	A	ACCO 2018	
	N	%	
Yes		29 24.6%	
No		89 75.4%	
Total	1	18 100.0%	
Not Answered		1	

### Specialized Services (continued)

Q23. In the last 6 months, how often was it easy to get this therapy for your child?

	]	ACCO 2018	
		N	%
Never		8	27.6%
Sometimes		4	13.8%
O Usually		9	31.0%
Always		8	27.6%
Total		29	100.0%
Not Answered		0	
Reporting Category		Access to Specia	alized Services
Achievement Score		58.6	6%

Q24. Did anyone from your child's health plan, doctor's office, or clinic help you get this therapy for your child?

	ACCO 2018	
	Ν	%
• Yes	25	86.2%
● No	4	13.8%
Total	29	100.0%
Not Answered	0	
Reporting Category	Single I	tems
Achievement Score	86.2%	

## Q25. In the last 6 months, did you get or try to get treatment or counseling for your child for an emotional, developmental, or behavioral problem?

	Г	ACCO 2018	
		Ν	%
Yes		28	23.7%
No		90	76.3%
Total		118	100.0%
Not Answered		1	

### Specialized Services (continued)

Q26. In the last 6 months, how often was it easy to get this treatment or counseling for your child?

		ACCO 2018	
		N	%
Never		2	7.1%
Sometimes		5	17.9%
● Usually		7	25.0%
Always		14	50.0%
Total		28	100.0%
Not Answered		0	
Reporting Category	Acc	Access to Specialized Services	
Achievement Score		75.0%	

Q27. Did anyone from your child's health plan, doctor's office, or clinic help you get this treatment or counseling for your child?

	ACCO	2018
	N	%
• Yes	20	71.4%
● No	8	28.6%
Total	28	100.0%
Not Answered	0	
Reporting Category	Single Items	
Achievement Score	71.4%	

Q28. In the last 6 months, did your child get care from more than one kind of health care provider or use more than one kind of health care service?

	ACCO	O 2018
	N	%
Yes	38	33.3%
No	76	66.7%
Total	114	100.0%
Not Answered	5	

Q29. In the last 6 months, did anyone from your child's health plan, doctor's office, or clinic help coordinate your child's care among these different providers or services?

	]	ACCO 2018	
		N	%
• Yes		24	66.7%
● No		12	33.3%
Total		36	100.0%
Not Answered		2	
Reporting Category		Coordination of Care	
Achievement Score		66.7%	

### Your Child's Personal Doctor

Q30. A personal doctor is the one your child would see if he or she needs a checkup, has a health problem or gets sick or hurt. Does your child have a personal doctor?

	ACCO 2018	ACCO 2018	
	N	%	
Yes	114	96.6%	
No	4	3.4%	
Total	118	100.0%	
Not Answered	1		

#### Q31. In the last 6 months, how many times did your child visit his or her personal doctor for care?

	ACCO 2018	
	N	%
None	21	18.9%
1 time	37	33.3%
2	21	18.9%
3	20	18.0%
4	7	6.3%
5 to 9	4	3.6%
10 or more times	1	0.9%
Total	111	100.0%
Not Answered	3	

## Q32. In the last 6 months, how often did your child's personal doctor explain things about your child's health in a way that was easy to understand?

	ACCO	2018
	N	%
Never	1	1.1%
Sometimes	0	0.0%
● Usually	12	13.5%
O Always	76	85.4%
Total	89	100.0%
Not Answered	1	
Reporting Category	Commu	nication
Achievement Score	98.9	9%

O Response scored as: Achievement Room for improvement

### Your Child's Personal Doctor (continued)

In the last 6 months, how often did your child's personal doctor listen carefully to you? Q33.

	ACCO 2018	
	Ν	%
• Never	1	1.1%
Sometimes	2	2.2%
O Usually	14	15.6%
Always	73	81.1%
Total	90	100.0%
Not Answered	0	
Reporting Category	Communication	
Achievement Score	96.7%	

#### Q34. In the last 6 months, how often did your child's personal doctor show respect for what you had to say?

	A	ACCO 2018	
	N	%	
• Never		1 1.1%	
Sometimes		1 1.1%	
● Usually	1	3 14.4%	
Always	7	5 83.3%	
Total	9	0 100.0%	
Not Answered		0	
Reporting Category	Co	Communication	
Achievement Score		97.8%	

#### Q35. Is your child able to talk with doctors about his or her health care?

	ACC	O 2018
	N	%
Yes	57	63.3%
No	33	36.7%
Total	90	100.0%
Not Answered	0	

### Your Child's Personal Doctor (continued)

Q36. In the last 6 months, how often did your child's personal doctor explain things in a way that was easy for your child to understand?

	ACCO	2018
	N	%
Never	0	0.0%
● Sometimes	0	0.0%
● Usually	12	21.1%
Always	45	78.9%
Total	57	100.0%
Not Answered	0	
Reporting Category	Single Items	
Achievement Score	100.0%	

#### Q37. In the last 6 months, how often did your child's personal doctor spend enough time with your child?

	ACCO	ACCO 2018	
	Ν	%	
Never	1	1.1%	
Sometimes	5	5.6%	
Usually	17	18.9%	
O Always	67	74.4%	
Total	90	100.0%	
Not Answered	0		
Reporting Category	Communication		
Achievement Score	93.3%		

#### Q38. In the last 6 months, did your child's personal doctor talk with you about how your child is feeling, growing, or behaving?

	ACCO 2018	
	N	%
Yes	84	94.4%
No	5	5.6%
Total	89	100.0%
Not Answered	1	
Reporting Category	Family Centered Care	
Achievement Score	94.4%	

#### Q39. In the last 6 months, did your child get care from a doctor or other health provider besides his or her personal doctor?

	Г	ACCO 2018	
		Ν	%
Yes		48	53.3%
No		42	46.7%
Total		90	100.0%
Not Answered		0	

 $\mathbf{C}$ 

### Your Child's Personal Doctor (continued)

Q40. In the last 6 months, how often did your child's personal doctor seem informed and up-to-date about the care your child got from these doctors or other health providers?

	ACCO	ACCO 2018	
	N	%	
Never	1	2.1%	
Sometimes	7	14.6%	
● Usually	17	35.4%	
Always	23	47.9%	
Total	48	100.0%	
Not Answered	0		
Reporting Category	Single	Single Items	
Achievement Score	83.3	83.3%	

## Q41. Using any number from 0 to 10, where 0 is the worst personal doctor possible and 10 is the best personal doctor possible, what number would you use to rate your child's personal doctor?

	ACCO 2018	
	N	%
Worst personal doctor possible	0	0.0%
<b>1</b>	1	0.9%
2	1	0.9%
3	1	0.9%
4	2	1.8%
5	4	3.6%
6	2	1.8%
7	3	2.7%
8	13	11.6%
9	29	25.9%
Best personal doctor possible	56	50.0%
Total	112	100.0%
Not Answered	2	
Reporting Category	Ratings	
Rating (8, 9 and 10)	87.5%	

## Q42. Does your child have any medical, behavioral, or other health conditions that have lasted for more than 3 months?

	AC	ACCO 2018	
	N	%	
Yes	6	1 55.5%	
No	49	9 44.5%	
Total	110	0 100.0%	
Not Answered		1	

### Your Child's Personal Doctor (continued)

Q43. Does your child's personal doctor understand how these medical, behavioral, or other health conditions affect your child's day-to-day life?

	ACCO 2018	
	N	%
• Yes	54	93.1%
● No	4	6.9%
Total	58	100.0%
Not Answered	3	
 Reporting Category	Family Centered Care	
Achievement Score	93.1%	

Q44. Does your child's personal doctor understand how your child's medical, behavioral, or other health conditions affect your family's day-to-day life?

	ACCO 2018	
	N	%
Ves	52	88.1%
No	7	11.9%
Total	59	100.0%
Not Answered	2	
Reporting Category	Family Centered Care	
Achievement Score	88.1%	

### Getting Health Care From Specialists

Q45. Specialists are doctors like surgeons, heart doctors, allergy doctors, skin doctors, and other doctors who specialize in one area of health care. In the last 6 months, did you make any appointments for your child to see a specialist?

	ACCO 2018	
	Ν	%
Yes	33	28.0%
No	85	72.0%
Total	118	100.0%
Not Answered	1	

O Response scored as: Achievement Room for improvement

### Getting Health Care From Specialists (continued)

Q46. In the last 6 months, how often did you get an appointment for your child to see a specialist as soon as you needed?

	ACCO	ACCO 2018	
	Ν	%	
Never	0	0.0%	
Sometimes	3	9.4%	
● Usually	8	25.0%	
● Always	21	65.6%	
Total	32	100.0%	
Not Answered	1		
Reporting Category	Getting Needed Care		
Achievement Score	90.6%		

#### Q47. How many specialists has your child seen in the last 6 months?

	AC	ACCO 2018	
	N	%	
None		1 3.0%	
1 specialist	24	4 72.7%	
2		5 15.2%	
3	:	2 6.1%	
4		1 3.0%	
5 or more specialists	(	0.0%	
Total	3:	3 100.0%	
Not Answered		)	

We want to know your rating of the specialist your child saw most often in the last 6 months. Using any Q48. number from 0 to 10, where 0 is the worst specialist possible and 10 is the best specialist possible, what number would you use to rate that specialist?

	ACC	ACCO 2018	
	N	%	
Worst specialist possible	0	0.0%	
•	0	0.0%	
• 2	1	3.1%	
• 3	0	0.0%	
• 4	1	3.1%	
• 5	0	0.0%	
• 6	2	6.3%	
• 7	3	9.4%	
8	4	12.5%	
<b>●</b> 9	2	6.3%	
Best specialist possible	19	59.4%	
Total	32	100.0%	
Not Answered	0		
Reporting Category	R	atings	
Rating (8, 9 and 10)	7	8.1%	

O Response scored as: Achievement Room for improvement

### Your Child's Health Plan

Q49. In the last 6 months, did you get information or help from customer service at your child's health plan?

	ACCO 2018	
	Ν	%
Yes	30	25.2%
No	89	74.8%
Total	119	100.0%
Not Answered	0	

Q50. In the last 6 months, how often did customer service at your child's health plan give you the information or help you needed?

	ACCO 2018	
	N	%
Never	1	3.4%
• Sometimes	3	10.3%
● Usually	11	37.9%
Always	14	48.3%
Total	29	100.0%
Not Answered	1	
Reporting Category	Customer	Service
Achievement Score	86.2	%

Q51. In the last 6 months, how often did customer service staff at your child's health plan treat you with courtesy and respect?

	ACCO 2018	2018 %
Never	0	0.0%
Sometimes	1	3.6%
● Usually	9	32.1%
Always	18	64.3%
Total	28 1	00.0%
Not Answered	2	
Reporting Category	Customer Servic	e
Achievement Score	96.4%	

Q52. In the last 6 months, did your child's health plan give you any forms to fill out?

	ACCO	2018
	N	%
Yes	38	33.3%
No	76	66.7%
Total	114	100.0%
Not Answered	5	

### Your Child's Health Plan (continued)

PQ53. In the last 6 months, how often were the forms from your child's health plan easy to fill out? [NOTE: Response of 'Always' padded with Q52 = 'No', based on NCQA scoring guidelines.]

	ACCO	2018
	N	%
Never	1	0.9%
Sometimes	6	5.3%
O Usually	18	15.8%
Always	89	78.1%
Total	114	100.0%
Not Answered	0	
Reporting Category	Single Items	
Achievement Score	93.9%	

## Q54. Using any number from 0 to 10, where 0 is the worst health plan possible and 10 is the best health plan possible, what number would you use to rate your child's health plan?

	ACCO	ACCO 2018	
	N	%	
Worst health plan possible	1	0.9%	
D <u>1</u>	0	0.0%	
2	0	0.0%	
3	0	0.0%	
4	1	0.9%	
5	2	1.7%	
6	6	5.1%	
7	8	6.8%	
28	26	22.2%	
9	25	21.4%	
Best health plan possible	48	41.0%	
Total	117	100.0%	
Not Answered	2		
Reporting Category	Ratings		
Rating (8, 9 and 10)	84.6	6%	

### **Prescription Medicines**

Q55. In the last 6 months, did you get or refill any prescription medicines for your child?

	ſ	ACCO 2018	
		N	%
Yes		64	55.2%
No		52	44.8%
Total		116	100.0%
Not Answered		3	

### **Prescription Medicines** (continued)

Q56. In the last 6 months, how often was it easy to get prescription medicines for your child through his or her health plan?

	A	ACCO 2018	
	N	%	
• Never		0 0.0%	
Sometimes		4 6.3%	
● Usually		14 21.9%	
Always	4	46 71.9%	
Total	6	64 100.0%	
Not Answered		0	
Reporting Category		Single Items	
Achievement Score		93.8%	

Q57. Did anyone from your child's health plan, doctor's office, or clinic help you get your child's prescription medicines?

	ſ	ACCO 2018 N %	
• Yes		37	57.8%
No		27	42.2%
Total		64	100.0%
Not Answered		0	
Reporting Category		Single Items	
Achievement Score		57.8%	

### About Your Child and You

Q58. In general, how would you rate your child's overall health?

	ACCO	D 2018	
	N	%	
Excellent	36	31.3%	
♥ Very good	52	45.2%	
Good	22	19.1%	
P Fair	5	4.3%	
Poor	0	0.0%	
Total	115	100.0%	
Not Answered	4		
Reporting Category	Single	Single Items	
Achievement Score	76	.5%	

### About Your Child and You (continued)

Q59. In general, how would you rate your child's overall mental or emotional health?

		ACCO 2018	
	N	%	ò
Excellent		33 2	28.7%
O Very good		31 2	27.0%
Good		32 2	27.8%
• Fair		17 1	14.8%
Poor		2	1.7%
Total	1	115 10	00.0%
Not Answered		4	
Reporting Category		Single Items	
Achievement Score		55.7%	

#### Q60. Does your child currently need or use medicine prescribed by a doctor (other than vitamins)?

	ACCO 2018	
	N	%
Yes	46	40.0%
No	69	60.0%
Total	115	100.0%
Not Answered	4	

#### Q61. Is this because of any medical, behavioral, or other health condition?

	ACC	CO 2018
	N	%
Yes	42	95.5%
No	2	4.5%
Total	44	100.0%
Not Answered	2	

#### Q62. Is this a condition that has lasted or is expected to last for at least 12 months?

	ACCO 2018	
	Ν	%
Yes	37	92.5%
No	3	7.5%
Total	40	100.0%
Not Answered	2	

### About Your Child and You (continued)

Q63. Does your child need or use more medical care, more mental health services, or more educational services than is usual for most children of the same age?

	ſ	ACCO 2018	
		N	%
Yes		46	40.4%
No		68	59.6%
Total		114	100.0%
Not Answered		5	

#### Q64. Is this because of any medical, behavioral, or other health condition?

	AC	CO 2018
	N	%
Yes	40	88.9%
No	5	11.1%
Total	45	100.0%
Not Answered	1	

#### Q65. Is this a condition that has lasted or is expected to last for at least 12 months?

	Г	ACCO 2018	
		N	%
Yes		38	95.0%
No		2	5.0%
Total		40	100.0%
Not Answered		0	

## Q66. Is your child limited or prevented in any way in his or her ability to do the things most children of the same age can do?

		ACCO 2018	
	N	%	
Yes		30 26.3%	
No		84 73.7%	
Total	1	100.0%	
Not Answered		5	

#### Q67. Is this because of any medical, behavioral, or other health condition?

	ACCO 2018	
	N	%
Yes	26	86.7%
No	4	13.3%
Total	30	100.0%
Not Answered	0	

### About Your Child and You (continued)

#### Q68. Is this a condition that has lasted or is expected to last for at least 12 months?

	Г	ACCO 2018	
		Ν	%
Yes		26	100.0%
No		0	0.0%
Total		26	100.0%
Not Answered		0	

#### Q69. Does your child need or get special therapy such as physical, occupational, or speech therapy?

	A	ACCO 2018	
	N	%	
Yes	:	31 27.0%	
No	4	84 73.0%	
Total	1	15 100.0%	
Not Answered		4	

#### Q70. Is this because of any medical, behavioral, or other health condition?

	Г	ACCO 2018	
		N	%
Yes		21	70.0%
No		9	30.0%
Total		30	100.0%
Not Answered		1	

#### Q71. Is this a condition that has lasted or is expected to last for at least 12 months?

	ACCO 2018	
	N	%
Yes	19	95.0%
No	1	5.0%
Total	20	100.0%
Not Answered	1	

## Q72. Does your child have any kind of emotional, developmental, or behavioral problem for which he or she needs or gets treatment or counseling?

	ACCO 20	18
	N	%
Yes	45	39.1%
No	70	60.9%
Total	115	100.0%
Not Answered	4	

### About Your Child and You (continued)

#### Q73. Has this problem lasted or is it expected to last for at least 12 months?

	Г	ACCO 2018	
		Ν	%
Yes		39	86.7%
No		6	13.3%
Total		45	100.0%
Not Answered		0	

#### NQ74. What is your child's age?

	ACC	O 2018
	N	%
Less than 1 year old	0	0.0%
1 to 2 years old	15	13.0%
3 to 4 years old	14	12.2%
5 to 7 years old	20	17.4%
8 to 10 years old	16	13.9%
11 to 13 years old	20	17.4%
14 to 18 years old	30	26.1%
Total	115	100.0%
Not Answered	4	

#### Q75. Is your child male or female?

	ACCO 2018	
	N	%
Male	66	57.9%
Female	48	42.1%
Total	114	100.0%
Not Answered	5	

#### Q76. Is your child of Hispanic or Latino origin or descent?

	ACCO 2018	
	N	%
Yes, Hispanic or Latino	33	29.5%
No, Not Hispanic or Latino	79	70.5%
Total	112	100.0%
Not Answered	7	

### About Your Child and You (continued)

Q77.1. What is your child's race? Response: White.

	AC	CO 2018
	N	%
Yes	104	100.0%
Total	104	100.0%
Not Answered	15	5

#### Q77.2. What is your child's race? Response: Black or African-American.

	ACCO 2018	
	N	%
Yes	5	100.0%
Total	5	100.0%
Not Answered	114	

#### Q77.3. What is your child's race? Response: Asian.

	ACCO 2018	
	N	%
Yes	2	100.0%
Total	2	100.0%
Not Answered	117	

#### Q77.4. What is your child's race? Response: Native Hawaiian or other Pacific Islander.

	ACCO 2018	
	N	%
Yes	3	100.0%
Total	3	100.0%
Not Answered	116	

#### Q77.5. What is your child's race? Response: American Indian or Alaska Native.

	ACC	CO 2018
	N	%
Yes	8	100.0%
Total	8	100.0%
Not Answered	111	

### About Your Child and You (continued)

#### Q77.6. What is your child's race? Response: Other.

	A	CCO 2018
	N	%
Yes		5 100.0%
Total		5 100.0%
Not Answered	11	4

#### Q78. What is your age?

	AC	CO 2018
	N	%
Under 18	8	7.0%
18 to 24	1	0.9%
25 to 34	38	33.0%
35 to 44	35	30.4%
45 to 54	19	16.5%
55 to 64	10	8.7%
65 to 74	3	2.6%
75 or older	1	0.9%
Total	115	100.0%
Not Answered	4	

#### Q79. Are you male or female?

	ACCO 2018	
	Ν	%
Male	14	12.3%
Female	100	87.7%
Total	114	100.0%
Not Answered	5	

#### Q80. What is the highest grade or level of school that you have completed?

	ACCO 2018	
	N	%
8th grade or less	7	6.3%
Some high school but did not graduate	13	11.7%
High school graduate or GED	28	25.2%
Some college or 2-year degree	47	42.3%
4-year college graduate	10	9.0%
More than 4-year college degree	6	5.4%
Total	111	100.0%
Not Answered	8	

### About Your Child and You (continued)

#### Q81. How are you related to the child?

	ACCO	2018
Mother or father	100	89.3%
Grandparent	7	6.3%
Aunt or uncle	0	0.0%
Older brother or sister	0	0.0%
Other relative	1	0.9%
Legal guardian	3	2.7%
Someone else	1	0.9%
Total	112	100.0%
Not Answered	7	

#### Q82. Did someone help you complete this survey? [NOTE: Asked in mail survey only.]

		ACCO 2018	
	Ν	1	%
Yes		5	6.6%
No		71	93.4%
Total		76	100.0%
Not Answered		43	

#### Q83.1. How did that person help you? Response: Read the questions to me.

	AC	CO 2018
	N	%
Yes	1	100.0%
Total	1	100.0%
Not Answered	4	

#### Q83.2. How did that person help you? Response: Wrote down the answers I gave.

	ACCO 2018	
	N	%
Yes	1	100.0%
Total	1	100.0%
Not Answered	4	

#### Q83.3. How did that person help you? Response: Answered the questions for me.

	И	ACCO 2018 N %	
Yes		0	0.0%
Total		0	100.0%
Not Answered		5	

### About Your Child and You (continued)

Q83.4. How did that person help you? Response: Translated the questions into my language.

		ACCO 2018	
	ſ	1	%
Yes		2	100.0%
Total		2	100.0%
Not Answered		3	

#### Q83.5. How did that person help you? Response: Helped in some other way.

	ACCO 2018	
	N	%
Yes	1	100.0%
Total	1	100.0%
Not Answered	4	

## Q31a. In the last 6 months, how often did you have a hard time speaking with or understanding your child's personal doctor because you spoke different languages?

	ACCO	2018
	N	%
● Never	86	95.6%
● Sometimes	3	3.3%
Usually	1	1.1%
Always	0	0.0%
Total	90	100.0%
Not Answered	0	
Reporting Category	Supplemer	ntal Items
Achievement Score	98.9%	

### Access to Dental Care

Q57a. A regular dentist is one your child would go to for check-ups and cleanings or when he or she has a cavity or tooth pain. Does your child have a regular dentist?

	ACCO	D 2018
	N	%
Yes	102	87.9%
No	14	12.1%
Total	116	100.0%
Not Answered	3	

#### Q57b. In the last 6 months, did your child go to a dentist's office or clinic for care?

	AC	CCO 2018
	N	%
Yes	8	5 73.9%
No	30	26.1%
Total	11!	5 100.0%
Not Answered	4	1

### Access to Dental Care (continued)

Q57c. In the last 6 months, how often did the dentists or dental staff explain what they were doing while treating your child?

	ACCO	2018
	N	%
Never	0	0.0%
Sometimes	6	7.3%
O Usually	11	13.4%
Always	65	79.3%
Total	82	100.0%
Not Answered	3	
Reporting Category	Supplemental Items	
Achievement Score	92.7%	

## Q57d. In the last 6 months, if your child needed to see a dentist right away because of a dental emergency, how often did he or she get to see a dentist as soon as you wanted?

	ACCO	2018	
	N	%	
Never	10	21.7%	
Sometimes	9	19.6%	
● Usually	11	23.9%	
Always	16	34.8%	
Did not have a dental emergency	66		
Total	46	100.0%	
Not Answered	7		
Reporting Category	Supplemental Items		
Achievement Score	58.7%		

### Access to Dental Care (continued)

Q57e. Using any number from 0 to 10, where 0 is extremely difficult and 10 is extremely easy, what number would you use to rate how easy it was for you to find a dentist for your child?

	]	ACCO	2018
		N	%
Extremely difficult		2	1.8%
1		0	0.0%
2		2	1.8%
3		5	4.5%
4		4	3.6%
5		5	4.5%
6		5	4.5%
7		9	8.1%
8		14	12.6%
9		15	13.5%
Extremely easy		50	45.0%
Total		111	100.0%
Not Answered		8	
Reporting Category Supplement			tal Items
Achievement Score		71.2	%

### Kindergarten Readiness

#### Q83a. Is your child between the ages of 3 and 5 years old?

	Г	ACCO 2018		
		Ν	%	
Yes		20	18.7%	
No		87	81.3%	
Total		107	100.0%	
Not Answered		12		

#### Q83b. When he or she is paying attention, how often can this child follow instructions to complete a simple task?

	ACCO 2018		
	N	%	
All of the time	5	25.0%	
Most of the time	9	45.0%	
Some of the time	5	25.0%	
None of the time	1	5.0%	
Total	20	100.0%	
Not Answered	0		

### Kindergarten Readiness (continued)

#### Q83c. How often does this child play well with others?

	ACCO	2018
	7	
All of the time	/	35.0%
Most of the time	10	50.0%
Some of the time	2	10.0%
None of the time	1	5.0%
Total	20	100.0%
Not Answered	0	

#### Q83d. How often can this child calm down when excited or all wound up?

	ACCO 2018		
	N	%	
All of the time	4	20.0%	
Most of the time	10	50.0%	
Some of the time	5	25.0%	
None of the time	1	5.0%	
Total	20	100.0%	
Not Answered	0		

#### Q83e. How often does this child lose control of his or her temper when things do not go his or her way?

	ACCC	2018
	N	%
All of the time	3	15.0%
Most of the time	6	30.0%
Some of the time	9	45.0%
None of the time	2	10.0%
Total	20	100.0%
Not Answered	0	

## Q83f. In the past 6 months, were you ever asked to keep your child home from any child care or preschool because of their behavior (things like hitting, kicking, biting, tantrums or disobeying)?

	ACCO	2018
	N	%
This child did not attend childcare or preschool	3	
No	15	88.2%
Yes - picked my child up early on one or more days	2	11.8%
Yes - kept my child home for one full day or more	0	0.0%
Yes - permanently was told my child could no longer attend	0	0.0%
Total	17	100.0%
Not Answered	0	

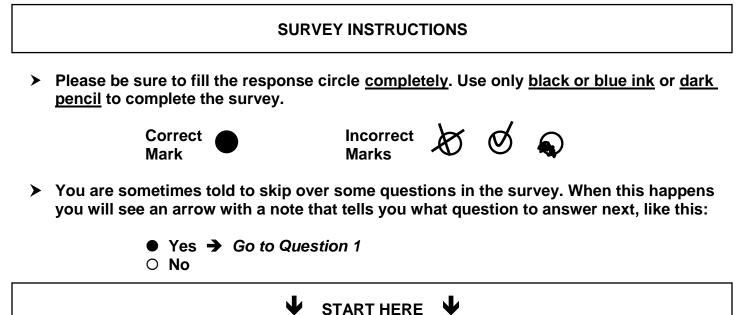




Your privacy is protected. All information that would let someone identify you or your family will be kept private. The research staff will not share your personal information with anyone without your OK.

You may choose to answer this survey or not. If you choose not to, this will not affect the benefits your child gets. You may notice a number on the cover of this survey. This number is ONLY used to let us know if you returned the survey so we don't have to send you reminders.

If you want to know more about this study, please call 1-888-506-5136 (or, for the hearing-impaired, call 1-888-631-2097).



Please answer the questions for the child listed on the envelope. Please do not answer for any other children.

1. Our records show that your child is now in the Oregon Health Plan. Is that right?

○ Yes → Go to Question 3
○ No

2. What is the name of your child's health plan? (Please print)

### YOUR CHILD'S HEALTH CARE IN THE LAST 6 MONTHS

These questions ask about your child's health care. Do <u>not</u> include care your child got when he or she stayed overnight in a hospital. Do <u>not</u> include the times your child went for dental care visits.

- 3. In the last 6 months, did your child have an illness, injury, or condition that <u>needed care right away</u> in a clinic, emergency room, or doctor's office?
  - O Yes
  - No → Go to Question 5
- 4. In the last 6 months, when your child <u>needed care right away</u>, how often did your child get care as soon as he or she needed?
  - O Never
  - O Sometimes
  - O Usually
  - O Always
- 5. In the last 6 months, did you make any appointments for a <u>check-up or</u> <u>routine care</u> for your child at a doctor's office or clinic?
  - O Yes
  - No → Go to Question 7
- 6. In the last 6 months, when you made an appointment for a <u>check-up or</u> <u>routine care</u> for your child at a doctor's office or clinic, how often did you get an appointment as soon as your child needed?
  - O Never
  - O Sometimes
  - O Usually
  - O Always

- 7. In the last 6 months, <u>not</u> counting the times your child went to an emergency room, how many times did he or she go to a doctor's office or clinic to get health care?
  - None → Go to Question 16
  - O 1 time
  - 02
  - 03
  - 04
  - O 5 to 9
  - O 10 or more times
- 8. In the last 6 months, did you and your child's doctor or other health provider talk about specific things you could do to prevent illness in your child?
  - O Yes
  - O No
- 9. In the last 6 months, how often did you have your questions answered by your child's doctor or other health providers?
  - O Never
  - O Sometimes
  - O Usually
  - O Always
- 10. In the last 6 months, did you and your child's doctor or other health provider talk about starting or stopping a prescription medicine for your child?
  - O Yes
  - No → Go to Question 14
- 11. Did you and a doctor or other health provider talk about the reasons you might want your child to take a medicine?
  - O Yes
  - O No

- 12. Did you and a doctor or other health provider talk about the reasons you might <u>not</u> want your child to take a medicine?
  - O Yes
  - O No
- 13. When you talked about your child starting or stopping a prescription medicine, did a doctor or other health provider ask you what you thought was best for your child?
  - O Yes
  - O No
- 14. Using any number from 0 to 10, where 0 is the worst health care possible and 10 is the best health care possible, what number would you use to rate all your child's health care in the last 6 months?

0	0	0	0	0	0	0	0	0	0	0
0	1	2	3	4	5	6	7	8	9	10
Worst Health Best Health										
Са	re F	oss	ible		Car	e P	oss	ible		

- 15. In the last 6 months, how often was it easy to get the care, tests, or treatment your child needed?
  - O Never
  - O Sometimes
  - O Usually
  - O Always
- 16. Is your child now enrolled in any kind of school or daycare?
  - O Yes
  - No → Go to Question 19

- 17. In the last 6 months, did you need your child's doctor or other health provider to contact a school or daycare center about your child's health or health care?
  - O Yes
  - No → Go to Question 19
- 18. In the last 6 months, did you get the help you needed from your child's doctor or other health provider in contacting your child's school or daycare?
  - O Yes
  - O No

### SPECIALIZED SERVICES

19. Special medical equipment or devices include a walker, wheelchair, nebulizer, feeding tubes, or oxygen equipment.

In the last 6 months, did you get or try to get any special medical equipment or devices for your child?

- O Yes
- No → Go to Question 22
- 20. In the last 6 months, how often was it easy to get special medical equipment or devices for your child?
  - O Never
  - O Sometimes
  - O Usually
  - O Always
- 21. Did anyone from your child's health plan, doctor's office, or clinic help you get special medical equipment or devices for your child?
  - O Yes
  - O No

- ♦
- 22. In the last 6 months, did you get or try to get special therapy such as physical, occupational, or speech therapy for your child?
  - O Yes
    O No → Go to Question 25
- 23. In the last 6 months, how often was it easy to get this therapy for your child?
  - O Never
  - O Sometimes
  - O Usually
  - O Always
- 24. Did anyone from your child's health plan, doctor's office, or clinic help you get this therapy for your child?
  - O Yes
  - O No
- 25. In the last 6 months, did you get or try to get treatment or counseling for your child for an emotional, developmental, or behavioral problem?
  - O Yes
  - No → Go to Question 28
- 26. In the last 6 months, how often was it easy to get this treatment or counseling for your child?
  - O Never
  - O Sometimes
  - O Usually
  - O Always
- 27. Did anyone from your child's health plan, doctor's office, or clinic help you get this treatment or counseling for your child?
  - O Yes
  - O No

- 28. In the last 6 months, did your child get care from more than one kind of health care provider or use more than one kind of health care service?
  - O Yes
  - No → Go to Question 30
- 29. In the last 6 months, did anyone from your child's health plan, doctor's office, or clinic help coordinate your child's care among these different providers or services?
  - O Yes
  - O No

### YOUR CHILD'S PERSONAL DOCTOR

- 30. A personal doctor is the one your child would see if he or she needs a checkup, has a health problem or gets sick or hurt. Does your child have a personal doctor?
  - O Yes
  - No → Go to Question 45
- 31. In the last 6 months, how many times did your child visit his or her personal doctor for care?
  - None → Go to Question 41
  - O 1 time
  - 02
  - O 3
  - 04
  - O 5 to 9
  - O 10 or more times
- 31a. In the last 6 months, how often did you have a hard time speaking with or understanding your child's personal doctor because you spoke different languages?
  - O Never
  - O Sometimes
  - O UsuallyO Always

- •
- 32. In the last 6 months, how often did your child's personal doctor explain things about your child's health in a way that was easy to understand?
  - O Never
  - O Sometimes
  - O Usually
  - O Always
- 33. In the last 6 months, how often did your child's personal doctor listen carefully to you?
  - O Never
  - O Sometimes
  - O Usually
  - O Always
- 34. In the last 6 months, how often did your child's personal doctor show respect for what you had to say?
  - O Never
  - O Sometimes
  - O Usually
  - O Always
- 35. Is your child able to talk with doctors about his or her health care?
  - O Yes
  - No → Go to Question 37
- 36. In the last 6 months, how often did your child's personal doctor explain things in a way that was easy for <u>your</u> <u>child</u> to understand?
  - O Never
  - O Sometimes
  - O Usually
  - O Always

- 37. In the last 6 months, how often did your child's personal doctor spend enough time with your child?
  - O Never
  - O Sometimes
  - O Usually
  - O Always
- 38. In the last 6 months, did your child's personal doctor talk with you about how your child is feeling, growing, or behaving?
  - O Yes
  - O No
- 39. In the last 6 months, did your child get care from a doctor or other health provider besides his or her personal doctor?
  - O Yes
  - No → Go to Question 41
- 40. In the last 6 months, how often did your child's personal doctor seem informed and up-to-date about the care your child got from these doctors or other health providers?
  - O Never
  - O Sometimes
  - O Usually
  - O Always
- 41. Using any number from 0 to 10, where 0 is the worst personal doctor possible and 10 is the best personal doctor possible, what number would you use to rate your child's personal doctor?

0	0	0	0	0	0	0	0	0	0	0
0	1	2	3	4	5	6	7	8	9	10
Wo	orst	Per	sona	al			Bes	st Pe	erso	nal
Doctor Possible						D	octo	or P	oss	ible

- •
- 42. Does your child have any medical, behavioral, or other health conditions that have lasted for more than <u>3</u> months?
  - O Yes

○ No → Go to Question 45

- 43. Does your child's personal doctor understand how these medical, behavioral, or other health conditions affect your child's day-to-day life?
  - O Yes
  - O No
- 44. Does your child's personal doctor understand how your child's medical, behavioral, or other health conditions affect your <u>family's</u> day-to-day life?
  - O Yes
  - O No

### GETTING HEALTH CARE FROM SPECIALISTS

When you answer the next questions, do <u>not</u> include dental visits or care your child got when he or she stayed overnight in a hospital.

45. Specialists are doctors like surgeons, heart doctors, allergy doctors, skin doctors, and other doctors who specialize in one area of health care.

> In the last 6 months, did you make any appointments for your child to see a specialist?

- O Yes
- No → Go to Question 49

- 46. In the last 6 months, how often did you get an appointment for your child to see a specialist as soon as you needed?
  - O Never
  - O Sometimes
  - O Usually
  - O Always
- 47. How many specialists has your child seen in the last 6 months?
  - None → Go to Question 49
  - O 1 specialist
  - 02
  - 03
  - 04
  - O 5 or more specialists
- 48. We want to know your rating of the specialist your child saw most often in the last 6 months. Using any number from 0 to 10, where 0 is the worst specialist possible and 10 is the best specialist possible, what number would you use to rate that specialist?

0	0	0	Ο	Ο	0	0	0	0	Ο	0
0	1	2	3	4	5	6	7	8	9	10
Worst Specialist							Best	t Sp	ecia	alist
Po	ssib	le						P	ossi	ible

### YOUR CHILD'S HEALTH PLAN

The next questions ask about your experience with your child's health plan.

- 49. In the last 6 months, did you get information or help from customer service at your child's health plan?
  - O Yes
  - No → Go to Question 52

- 50. In the last 6 months, how often did customer service at your child's health plan give you the information or help you needed?
  - O Never
  - O Sometimes
  - O Usually
  - O Always
- 51. In the last 6 months, how often did customer service staff at your child's health plan treat you with courtesy and respect?
  - O Never
  - O Sometimes
  - O Usually
  - O Always
- 52. In the last 6 months, did your child's health plan give you any forms to fill out?
  - O Yes
  - No → Go to Question 54
- 53. In the last 6 months, how often were the forms from your child's health plan easy to fill out?
  - O Never
  - O Sometimes
  - O Usually
  - O Always
- 54. Using any number from 0 to 10, where 0 is the worst health plan possible and 10 is the best health plan possible, what number would you use to rate your child's health plan?

0	0	0	0	0	0	0	0	0	0	0
0	1	2	3	4	5	6	7	8	9	10
Worst Health Best Healt										alth
Pla	an P	oss	ible				Pla	n P	oss	ible

### PRESCRIPTION MEDICINES

- 55. In the last 6 months, did you get or refill any prescription medicines for your child?
  - O Yes
  - No → Go to Question 57a
- 56. In the last 6 months, how often was it easy to get prescription medicines for your child through his or her health plan?
  - O Never
  - O Sometimes
  - O Usually
  - O Always
- 57. Did anyone from your child's health plan, doctor's office, or clinic help you get your child's prescription medicines?
  - O Yes
  - O No

### ACCESS TO DENTAL CARE

- 57a. A regular dentist is one your child would go to for check-ups and cleanings or when he or she has a cavity or tooth pain. Does your child have a regular dentist?
  - O Yes
  - O No
- 57b. In the last 6 months, did your child go to a dentist's office or clinic for care?
  - O Yes
  - No → Go to Question 57d

- $\blacklozenge$
- 57c. In the last 6 months, how often did the dentists or dental staff explain what they were doing while treating your child?
  - O Never
  - O Sometimes
  - O Usually
  - O Always
- 57d. In the last 6 months, if your child needed to see a dentist right away because of a <u>dental emergency</u>, how often did he or she get to see a dentist as soon as you wanted?
  - O Never
  - O Sometimes
  - O Usually
  - O Always
  - O My child did not have a dental emergency in the last 6 months
- 57e. Using any number from 0 to 10, where 0 is extremely difficult and 10 is extremely easy, what number would you use to rate how easy it was for you to find a dentist for your child?

0	0	0	0	0	0	0	0	0	0	0
0	1	2	3	4	5	6	7	8	9	10
Extremely								Extremely		
Difficult								Easy		

### ABOUT YOUR CHILD AND YOU

- 58. In general, how would you rate your child's overall health?
  - O Excellent
  - O Very good
  - O Good
  - O Fair
  - O Poor

- 59. In general, how would you rate your child's overall <u>mental or emotional</u> health?
  - O Excellent
  - O Very good
  - O Good
  - O Fair
  - O Poor
- 60. Does your child currently need or use medicine prescribed by a doctor (other than vitamins)?
  - O Yes
  - No → Go to Question 63
- 61. Is this because of any medical, behavioral, or other health condition?
  - O Yes
  - No → Go to Question 63
- 62. Is this a condition that has lasted or is expected to last for at least 12 months?
  - O Yes
  - O No
- 63. Does your child need or use more medical care, more mental health services, or more educational services than is usual for most children of the same age?
  - O Yes
  - No → Go to Question 66
- 64. Is this because of any medical, behavioral, or other health condition?
  - O Yes
    O No → Go to Question 66
- 65. Is this a condition that has lasted or is expected to last for at least 12 months?
  - O Yes O No

- 66. Is your child limited or prevented in any way in his or her ability to do the things most children of the same age can do?
  - O Yes
  - No → Go to Question 69
- 67. Is this because of any medical, behavioral, or other health condition?
  - O Yes
  - No → Go to Question 69
- 68. Is this a condition that has lasted or is expected to last for at least 12 months?
  - O Yes
  - O No
- 69. Does your child need or get special therapy such as physical, occupational, or speech therapy?
  - O Yes
    O No → Go to Question 72
- 70. Is this because of any medical,
  - behavioral, or other health condition?
  - O Yes
  - No → Go to Question 72
- 71. Is this a condition that has lasted or is expected to last for at least 12 months?
  - O Yes
  - O No
- 72. Does your child have any kind of emotional, developmental, or behavioral problem for which he or she needs or gets treatment or counseling?
  - O Yes
  - No → Go to Question 74

- 73. Has this problem lasted or is it expected to last for at least 12 months?
  - O Yes
  - O No
- 74. What is your child's age?
  - O Less than 1 year old



- 75. Is your child male or female?
  - O Male
  - O Female
- 76. Is your child of Hispanic or Latino origin or descent?
  - O Yes, Hispanic or Latino
  - O No, Not Hispanic or Latino
- 77. What is your child's race? Mark one or more.
  - O White
  - O Black or African-American
  - O Asian
  - O Native Hawaiian or other Pacific Islander
  - O American Indian or Alaska Native
  - O Other (Please print)
- 78. What is your age?
  - O Under 18
  - O 18 to 24
  - O 25 to 34
  - O 35 to 44
  - O 45 to 54
  - O 55 to 64
  - O 65 to 74
  - O 75 or older

### 79. Are you male or female?

- O Male
- O Female

# 80. What is the highest grade or level of school that you have completed?

- O 8th grade or less
- O Some high school, but did not graduate
- O High school graduate or GED
- $\ensuremath{\bigcirc}$  Some college or 2-year degree
- O 4-year college graduate
- O More than 4-year college degree

### 81. How are you related to the child?

- O Mother or father
- O Grandparent
- O Aunt or uncle
- O Older brother or sister
- O Other relative
- O Legal guardian
- O Someone else

# 82. Did someone help you complete this survey?

- Yes → Go to Question 83
- No → Go to Question 83a

# 83. How did that person help you? Mark one or more.

- O Read the questions to me
- O Wrote down the answers I gave
- O Answered the questions for me
- O Translated the questions into my language
- O Helped in some other way (Please print)

### **KINDERGARTEN READINESS**

- 83a. Is your child between the ages of 3 and 5 years old?
  - Yes → Go to Question 83b
  - No → Thank you. Please return the completed survey in the postage-paid envelope.
- 83b. When he or she is paying attention, how often can this child follow instructions to complete a simple task?
  - O All of the time
  - O Most of the time
  - O Some of the time
  - O None of the time

# 83c. How often does this child play well with others?

- O All of the time
- O Most of the time
- O Some of the time
- O None of the time

# 83d. How often can this child calm down when excited or all wound up?

- O All of the time
- O Most of the time
- O Some of the time
- O None of the time
- 83e. How often does this child lose control of his or her temper when things do not go his or her way?
  - O All of the time
  - O Most of the time
  - O Some of the time
  - O None of the time

- 83f. In the past 6 months, were you ever asked to keep your child home from any child care or preschool because of their behavior (things like hitting, kicking, biting, tantrums or disobeying)?
  - O This child did not attend childcare or preschool
  - O No
  - O Yes, I was told to pick up my child early on 1 or more days
  - O Yes, I had to keep my child home for 1 full day or more
  - O Yes permanently, I was told my child could no longer attend this childcare center or preschool

### THANK YOU

Thanks again for taking the time to complete this survey! Your answers are greatly appreciated.

When you are done, please use the enclosed prepaid envelope to mail the survey to:

DataStat, 3975 Research Park Drive, Ann Arbor, MI 48108

